

# ALUMINUM DECO-REFLECTOR PENDANT

DAMP LOCATION
XT SERIES

PROJECT:	
QUANTITY:	TYPE:



RPEXT1014XT MT - Textured Silver ORI - Orange Interior FGR - Frosted Glass Ring



RPEXT1014XT GB - Gloss Black ALI - Almond Interior CFG - Centered Frosted Glass Tier



RPEXT1014XT

AM - Anodic Malachite

GHI - Graphite Interior

FGR - Frosted Glass Ring



RPEXT1014XT SN - Sun Gold SFI - Sea Foam Interior 1MR - Single Metal Ring

SERIES	LUMI	ENS <sup>1</sup>	(	сст	D	RIVER / DIMMING <sup>2</sup>		MOUNTING <sup>3</sup>		TIER OPTIONS		INTERIOR <sup>7</sup>		FINISH <sup>7</sup>
RPEXT1014XT RPEXT1214XT	10L 100	00 Lm 00 Lm	зок	2700K 3000K	DO10X	Electronic Driver, 120V/277V 1%, 0-10V, 120V/277V ELV/MLV, 120V	AT <sup>4</sup> PM <sup>4</sup>	Hang Straight Hang Straight All Thread Rigid Pendant Mount Cord / Cable Mount	FGR	Center Frosted Glass Tier Frosted Glass Ring Single Metal Ring	CCI	Matte White Custom Color Fixture Color Interior	MB <sup>8</sup> PT <sup>8</sup>	Matte White Matte Black Platinum Silver Custom Color
-	<b>20L</b> 200 <b>30L</b> 300 <b>40L</b> 400	000 Lm 000 Lm		3500K 4000K	DLTE1	Lutron® 2-Wire Forward CM <sup>4</sup> Phase (MLV), 120V EMRM	CM <sup>4</sup> EMRM	CM4 Cord Mount  7W Remote EM  7W Remote with Enclosure	TIER	R COLOR OPTIONS  Fixture Color  Matte White	-	interior		Custom Color
	10L 100 13L 130 20L 20 30L 30	00 Lm 00 Lm 000 Lm	27HK 30HK 35HK					PT SN EG	Matte Black Platinum Silver Sun Gold Evergreen Red Baron					

EXAMPLE: RPEXT1014XT30L30KEX/CD36PT1TCFG

#### NOTES

Nominal Source Lumens At Any CCT 2 Contact Factory for Additional Options 3 See Mounting Page for Details on Components and Finishes 4 Specify Length in Inches: See Mounting Page for Available Lengths 5 Tier to Match Fixture if Finish Not Specified 6 Same Finish as Housing 7 Reference Color Sheet Located on Product Webpage for Full List of Available Colors/Consult Factory for Special Finishes 8 Standard Finishes



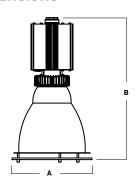


# ALUMINUM DECO-REFLECTOR **PENDANT**

DAMP LOCATION

**XT SERIES** 

### HOUSING DIMENSIONS



Dimensioned with RPEXT1014XT with Decorative Trim

Difference with the Ext 101-3x1 with Decordate min								
SERIES	Α	В						
RPEXT1014XT	12.3	21.8						
DDEYT121/IYT	14.0	33.3						

LUMENS / WATTAGE DATA									
PART NUMBER	SOURCE LUMENS <sup>1</sup>	DELIVERED LUMENS <sup>2</sup>	SYSTEM WATTS	LPW					
RP1014XT10L	1000	780	8	97.5					
RP1014XT13L	1300	1014	12	84.5					
RP1014XT20L	2000	1560	20	78					
RP1014XT30L	3000	2340	30	78					
RP1014XT40L	4000	3120	40	78					

1 Nominal Source Lumens at Any CCT 2 Nominal Delivered Lumens at Any CCT

#### APPLICATION

The Aluminum Reflector Pendant's distinctive styling will enhance any space with efficient lighting and striking design. Deco series offers suspended glass and metal tier options.

Speclume series fixtures offer simple contemporary style with functional luminaire performance. All fixtures are designed and manufactured in our factory. Reflector pendant is available in two sizes with direct lighting. Separate finishes may be chosen for fixture and mounting. Interchangeable LED module for ease of maintenance and upgradable. A variety of mounting and finish options available.

#### FINISH

Multi-stage polyester powder-coat process applied on our dedicated paint lines. A wide variety of standard and custom finishes are available. All exposed materials are chromate pretreated to resist corrosion. Matte white interior is standard.

LED system features Xicato LED module with proprietary phosphor technology that provides consistent stable color with CCT control of  $\pm$ /- 100K over life of the light engine. Base CRI is 83 with 1 x 2-step MacAdam Ellipse binning. High CRI is 98 with 1 × 2-step MacAdam Ellipse binning. Variety of electronic 120V/277V and dimming drivers.

#### CONSTRUCTION

Fixtures are machined in our factory from 0.125 thick aluminum and finished to specification. Passive machined aluminum heatsink for optimal thermal management. OSD diffusion optic lens standard.

#### CODE COMPLIANCE

BAA compliant. ETL certified to meet US and Canadian standards. Suitable for dry or damp locations. Manufactured and tested to UL standards No. 1598/8750

## **SERIES SIZES**



## RPEXT1214XT



**CEILING MOUNT** (SEE MOUNTING PAGES FOR MORE OPTIONS & CANOPY DIMENSIONS.)



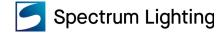
RPEXT1014XT SHOWN WITH PM



СМ CORD MOUNT



RPEXT1014XT SHOWN WITH CM



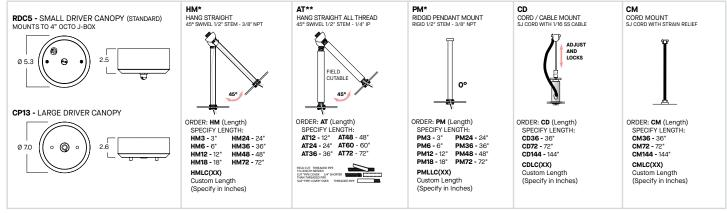
RPEXT1014XT SHOWN WITH CD

## **MOUNTING & ACCESSORIES**

SOME OPTIONS NOT AVAILABLE ON ALL EXTURES, CONSULT SPECIFICATION SHEETS. SEE INDIVIDUAL SPECIFICATION SHEETS OR CONSULT FACTORY FOR ADDITIONAL INFORMATION. NOTE: THIS IS TYPICAL OF SPECILIME SPECIFICATION FOR PENDANT MOUNTING, INDIVIDUAL FIXTURES OR PROJECTS MAY HAVE SPECIALIZED REQUIREMENTS.



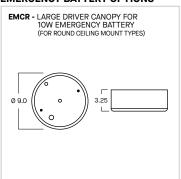
### **CEILING MOUNTING**



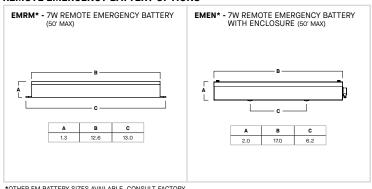
\*MAXIMUM ONE PIECE STEM LENGTH IS 72". \*\*MAXIMUM ONE PIECE STEM LENGTH IS 36". LONGER LENGTHS ARE POSSIBLE USING MULTIPLE STEMS AND COUPLERS.

\*\*ORDER IN 12" INCREMENTS, ODD SIZES MAY BE FIELD CUT

### **EMERGENCY BATTERY OPTIONS**



### REMOTE EMERGENCY BATTERY OPTIONS



\*OTHER EM BATTERY SIZES AVAILABLE, CONSULT FACTORY