

PROJECT:	
QUANTITY:	TYPE:



SERIES	LUMENS1		(сст		DRIVER / DIMMING ²		OPTIONS		MOUNTING ³		FINISH ⁷		LOWER LENS ⁹	
AF0609GV	15L	1500 Lm	27K	2700K	EX	Electronic Driver, 120V/277V	FS	Fusing	RDC54	Small Driver Canopy	MW ⁸	Matte White	FG6	6" Frosted Lens	
AF0618GV	27L	2700 Lm	30K	3000K	DO10X	1% 0-10V, 120V/277V		_	HM_ ⁵	Hang Straight	MB ⁸	Matte Black	FG8	8" Frosted Lens	
AF0624GV			35K	3500K	DS2W1	ELV/MLV, 120V			AT_5	Hang Straight All Thread	PT ⁸	Platinum Silver			
AF0810GV			40K	4000K					PM_5	Rigid Pendant Mount	CC	Custom Color			
AF0820GV									CD_5	Cord / Cable Mount					
									CM_5	Cord Mount					
									EMCR ⁶	10W Canopy Mounted EM					
									EMRM	7W Remote EM					
									EMEN	7W Remote with Enclosure					

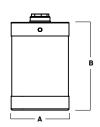
EXAMPLE: AF0624GV15L27KEXRDC5CD36MW

NOTES:
1 Nominal Source Lumens at 35K 2 Contact Factory for Additional Options 3 See Mounting Page for Details on Components and Finishes 4 Required for Driver 5 Specify Length in Inches: See Mounting Page for Available Lengths 6 EMCR Replaces RDC5 7 Reference Color Sheet Located on Product Webpage for Full List of Available Colors 9 Lens Optional





HOUSING DIMENSIONS



Dimensioned with AF0609GV

SERIES	Α	В		
AF0609GV	6.1	9.2		
AF0618GV	6.1	18.4		
AF0624GV	6.1	24.4		
AF0810GV	8.1	10.2		
AF0820GV	8.1	20.2		

LUMENS / WATTAGE DATA								
PART NUMBER	SOURCE LUMENS ¹	DELIVERED LUMENS ²	SYSTEM WATTS	LPW				
AF0810GV15L	1500	1131	10	113				
AF0810GV27L	2700	1984	18	110				

1 Nominal Source Lumens at 35K 2 Nominal Delivered Lumens at 35K

APPLICATION

Bistro Pendant decorative area light is inspired by contemporary architecture. Opal White acrylic shade glows softly and evenly.

FEATURES

Speclume series fixtures offer contemporary style with functional luminaire performance. Fixtures are designed and manufactured in our factory. The Bistro series features machined cast optical acrylic with decorative spun end caps. LED module and drivers are replaceable and upgradable. Electronic LED Driver in canopy for thermal management. A variety of sizes, finishes and mounting available.

FINISH

Multi-stage polyester powder-coat process applied on our dedicated paint lines. See mounting and color pages for standard finishes.

ELECTRONICS

GV LED system features high brightness white Samsung LED's. 3-step MacAdam Ellipse binning. Standard CRI: 80+. Higher CRI, R9 and custom LED configurations are available; consult factory. Variety of electronic 120V/277V and dimming drivers.

CONSTRUCTION

Spun machined aluminum and opal white acrylic.

CODE COMPLIANCE

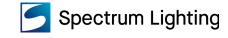
BAA compliant. ETL certified to meet US and Canadian standards. Suitable for dry or damp locations. Manufactured and tested to UL standards No. 1598/8750.



CEILING MOUNT

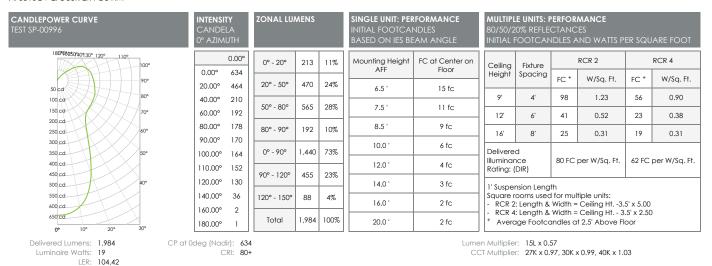
(SEE MOUNTING PAGES FOR MORE OPTIONS & CANOPY DIMENSIONS.)







AF0810GV 27L 35K EX FG8 HM

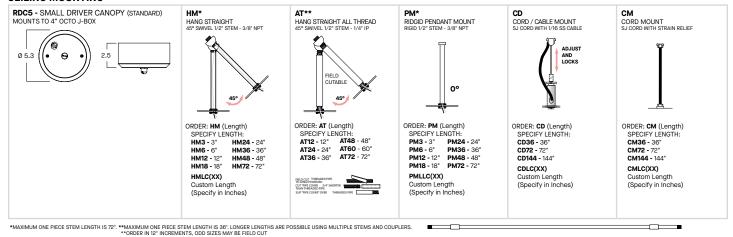


MOUNTING & ACCESSORIES

SOME OPTIONS NOT AVAILABLE ON ALL FIXTURES, CONSULT SPECIFICATION SHEETS. SEE INDIVIDUAL SPECIFICATION SHEETS OR CONSULT FACTORY FOR ADDITIONAL INFORMATION. NOTE: THIS IS TYPICAL OF SPECIALIZED REQUIREMENTS.

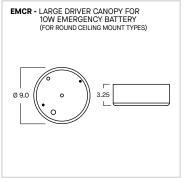


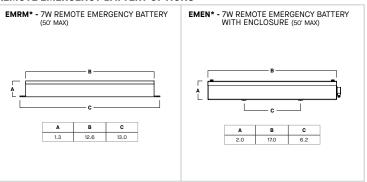
CEILING MOUNTING



EMERGENCY BATTERY OPTIONS

OPTIONS REMOTE EMERGENCY BATTERY OPTIONS





^{*}OTHER EM BATTERY SIZES AVAILABLE, CONSULT FACTORY

