

A	В		
8.0	12.3		
203.2 mm	312.4 mm		

8" ROUND DIRECT

PRO-FORM SERIES



CO812GV - WALL MOUNT

APPLICATION

8" round x 12" high output cylinder series for general illumination.

FEATURES

Spectrum's Cylinder series provides traditional architectural style with high performance and energy efficient illumination. Rugged design with flexible mounting, finish and LED options make these extremely versatile fixtures. Single stage optical system design delivers smooth general illumination.

FINISH

Multi-stage polyester powder-coat process applied on our dedicated paint lines. See mounting and color pages for standard finishes. All exposed materials are chromate pretreated to resist corrosion.

ELECTRONICS

GV LED system features high brightness white Samsung LED's. 3-step MacAdam Ellipse binning. Standard CRI: 85+. Higher CRI, R9 and custom LED configurations are available; consult factory. Variety of electronic 120V/277V and dimming drivers. DMX controls available.

CONSTRUCTION

Extruded seamless aluminum fixture housing. Galvanized steel brackets to resist corrosion. One piece reflector trim spun from .063 thick high purity aluminum and finished to specification.

CODE COMPLIANCE

BAA compliant. ETL certified to meet US and Canadian standards. Suitable for dry or damp locations. Manufactured and tested to UL standards No. 1598/8750.

LUMENS / WATTAGE DATA						
PART NUMBER	SOURCE LUMENS ¹	DELIV- ERED LUMENS ²	SYSTEM WATTS	LPW		
C0812GV15L	1500	987	10	99		
C0812GV27L	2700	1723	18	96		
C0812GV37L	3700	2527	26	97		
C0812GV55L	5500	3722	39	95		

SERIES	LU	IMENS ¹	C	СТ		DRIVER / DIMMING ³	0	PTIONS ⁵		TRIM		MOUNTING ⁶		FINISH ⁷
C0812GV	15L	1500 Lm	27K	2700K	EX	Electronic Driver, 120V/277V	FS	Fuse Holder	TSG	Semi Diffuse Low	wмз	Wall Mount 3" Extension	MW ⁸	Matte White
	27L	2700 Lm	30K	3000K	DS10X	10%, 0-10V, 120V/277V		and Fuse		Iridescent Clear	WM5	Wall Mount 5" Extension	MB ⁸	Matte Black
	37L	3700 Lm	35K	3500K	DO10X	1%, 0-10V, 120V/277V			TCY	Same Color as			PT ⁸	Platinum Silver
	55L	5500	40K	4000K	DS2W1	ELV / MLV,120V				Cylinder			cc	Custom Color
		Lm	50K	5000K	DLTE14	Lutron 2-Wire Forward Phase			TCC	Custom Color				
						(MLV), 120V								
					DL3EX4	1% Lutron® EcoSystem® Fade,				LENS	EMER	GENCY BATTERY OPTIONS		
						120V/277V			SO	Micro Prism	EMRM	7W Remote EM		
					ED01X	0.1%, eldoLED 120V/277V				Solite™ Lens				
					DALIX	DALI Control			GL	Clear Glass Lens				
									FG	Frosted Glass Lens				

EXAMPLE: CO812GV37L35KEX/TSG/WM3/MW

NOTES

1 Nominal Source Lumens at 35K 2 Nominal Delivered Lumens at 35K with TSG-SO 3 Contact Factory for Additional Options 4 37L Max 5 Contact Factory for Additional Options 6 See Product Options Page For Details 7 Reference Color Sheet Located on Product Webpage for Full List of Available Colors 8 Standard Finishes



PROJECT:
TYPE:







Dimensions and values shown are nominal. Spectrum Lighting continually works to improve products and reserves the right to make changes which may alter the performance or appearance of products.

8" ROUND DIRECT

PRO-FORM SERIES / FIXTURE OPTIONS



STANDARD FINISHES

MW MATTE WHITE



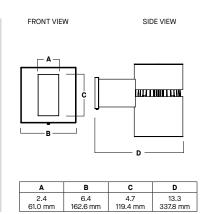




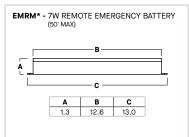
WALL MOUNT DETAIL

WM5
WALL MOUNT 5" EXTENSION





EMERGENCY BATTERY OPTIONS



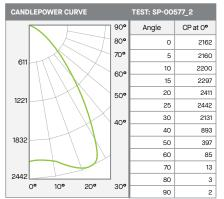
*OTHER EM BATTERY SIZES AVAILABLE, CONSULT FACTORY

8" ROUND DIRECT

PRO-FORM SERIES / PHOTOMETRIC DATA



C0812GV-55L35K-EX-TSG-SO



ZONAL	LUMEN	S
0-10	206	6%
0-20	846	23%
0-30	1930	52%
0-40	2911	78%
0-60	3658	98%
0-80	3720	100%
0-90	3722	100%
Total Lumens	3722	100%

55L - 85 CRI

Mounting Height*	FC at Center	Diameter of Beam**	FC at Beam**		
5.5'	71	7.4'	25		
6.5'	51	8.8'	18		
7.5'	38	10.1'	13		
8.5'	30	11.5'	10		
10.0'	22	13.5'	7		
12.0'	15	16.2'	5		
14.0'	11	18.9'	4		
16.0'	8	21.6'	3		

Delivered Lumens: 3722 Luminaire Watts: 39 LER: 95

CP @ 0° (Nadir): 2162 Beam Angle: 68° CRI: 84

Spacing Ratio: 1.28 Output Multipliers: 15L x 0.27, 27L x 0.46, 37L x 0.68