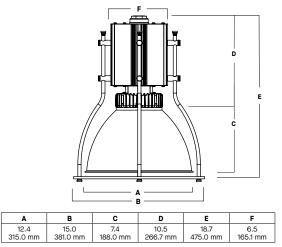


1MR SHOWN



Fixture Weight: 18.26 lbs

12" Low/Mid Bay 5500 Lm



Glass Refractor

GPX12GV

APPLICATION

Lumen Max GV Series cast refractive performance pendant for low and mid-bay applications. Solid cast glass refractor provides horizontal and vertical distribution. Decorative support arms and lower parts add visual appeal.

FEATURES

Extruded Fixture Housing (EXT) features a clean and modern design. Single-stage optical system for smooth light distribution. LED module and driver designed for ease of maintenance and replacement. Optional safety cable. Variety of optical lenses and mounting methods. **FINISH**

Multi-stage polyester powder-coat process applied on our dedicated paint lines. A wide variety of standard and custom finishes are available. All exposed materials are chromate pretreated to resist corrosion.

ELECTRONICS

GV LED system features high brightness white Samsung LED's. 3-step MacAdam Ellipse binning. Standard CRI: 80/90. Custom LED configurations are available, consult factory. Variety of electronic 120V/277V and dimming drivers.

CONSTRUCTION

Extruded and machined 6063-T5 aluminum housing. Graphite gasket for optimal thermal management. Die-cast aluminum heat sink. Refractor made of cast glass.

CODE COMPLIANCE

BAA compliant. ETL certified to meet US and Canadian standards. Suitable for dry or damp locations. Manufactured and tested to UL standards No. 1598/8750.

LUMENS / WATTAGE DATA											
PART NUMBER	SOURCE	SYSTEM WATTS									
GPX12GV15L	1500	10									
GPX12GV27L	2700	18									
GPX12GV37L	3700	26									
GPX12GV55L	5500	39									

1 Nominal Source Lumens at 35K

SERIES	I	UMENS ¹	сст		DRIV	DRIVER / DIMMING ²		OPTIONS ³		MOUNTING ⁴		REFRACTOR		TIER OPTIONS		FINISH ¹⁰		MOUNTING OPTION ¹²	
GPX12GV	271 371	1500 Lm 2700 Lm 3700 Lm 5500 Lm	27K 30K 35K 40K 50K 90 27HK 30HK 35HK	2700K 3000K 3500K 4000K 5000K 2700K 3000K 3500K 4000K	DS10X	Electronic Driver, 120V/277V 10% 0-10V, 120V/277V 1% 0-10V, 120V/277V		Fusing Safety Cable	PM_c CD_c HC_5/67/8 NM26/7/8 NM36/7/8 EMER EMER	Hang Straight Rigid Pendant Cord / Cable Mount Hook & Cord /s* NPT Hub 34* NPT Hub CENCY BATTERY OPTIONS More and the second barries	GPX12	12" Glass	FGR	Center Frosted Glass Tier Frosted Glass Ring Single Metal Ring	МВ ¹¹ РТ ¹¹	Matte White Matte Black Platinum Silver Custom Color	11	Field Cuttable Mounting Kit for Hang Mount Fixtures	

EXAMPLE: GPX12GV15L27KEX/HM36/GPX12/CFG/PT

NOTES:

1 Nominal Source Lumens at 35K 2 Contact Factory for Additional Options 3 See Product Options Page for Details 4 See Mounting Page for Details on Components and Finishes 5 Specify Length in Inches: See Mounting Page for Available Lengths 6 Mounting Supplied by Same Finish as Housing 10 Reference Color Sheet Located on Product Webpage for Full List of Available Colors 11 Standard Finishes 12 Field Cuttable Mounting King View 10 Reference Color Sheet Located on Product Webpage for Full List of Available Colors 11 Standard Finishes 12 Field Cuttable Mounting King View 10 Reference Color Sheet Located on Product Webpage for Full List of Available Colors 11 Standard Finishes 12 Field Cuttable Mounting King View 10 Reference Color Sheet Located on Product Webpage for Full List of Available Colors 11 Standard Finishes 12 Field Cuttable Mounting King View 10 Reference Color Sheet Located on Product Webpage for Full List of Available Colors 11 Standard Finishes 12 Field Cuttable Mounting King View 10 Reference Color Sheet Located on Product Webpage for Full List of Available Colors 11 Standard Finishes 12 Field Cuttable Mounting King View 10 Reference Color Sheet Located on Product Webpage for Full List of Available Colors 11 Standard Finishes 12 Field Cuttable Mounting King View 10 Reference Color Sheet Located on Product Webpage for Full List of Available King View 10 Reference Color Sheet Located on Product Webpage for Full List of Available King View 10 Reference Color Sheet Located on Product Webpage for Full List of Available King View 10 Reference Color Sheet Located on Product Webpage for Full List of Available King View 10 Reference Color Sheet Located on Product Webpage for Full List of Available King View 10 Reference Color Sheet Located on Product Webpage for Full List of Available King View 10 Reference Color Sheet Located on Product Webpage for Full List of Available King View 10 Reference Color Sheet Located on Product Webpage for Full List of Available King View 10 Reference Color Sheet Located on Produc



TYPE:



SPECLIGHT.COM · 994 JEFFERSON ST. FALL RIVER, MA 02721 · 508.678.2303

Dimensions and values shown are nominal. Spectrum Lighting continually works to improve products and reserves the right to make changes which may alter the performance or appearance of products.

12" GLASS TECH SERIES / FIXTURE OPTIONS



STANDARD FINISHES







DECO-TIER OPTIONS





FGR FROSTED GLASS RING



MOUNTING TYPES HM / PM HANG STRAIGHT / PENDANT



GPX12GV SHOWN WITH PM





GPX12GV SHOWN WITH CD

HC HOOK CORD



GPX12GV SHOWN WITH HC



GPX12GV SHOWN WITH NM



ILLUMINATING WHAT'S POSSIBLE.

SPECLIGHT.COM · 994 JEFFERSON ST. FALL RIVER, MA 02721 · 508.678.2303

MOUNTING & ACCESSORIES

SOME OPTIONS NOT AVAILABLE ON ALL FIXTURES, CONSULT SPECIFICATION SHEETS. SEE INDIVIDUAL SPECIFICATION SHEETS OR CONSULT FACTORY FOR ADDITIONAL INFORMATION. NOTE: THIS IS TYPICAL OF RLM SPECIFICATION FOR MOUNTING. INDIVIDUAL FIXTURES OR PROJECTS MAY HAVE SPECIALIZED REQUIREMENTS.



ADDITIONS FS - Fusing

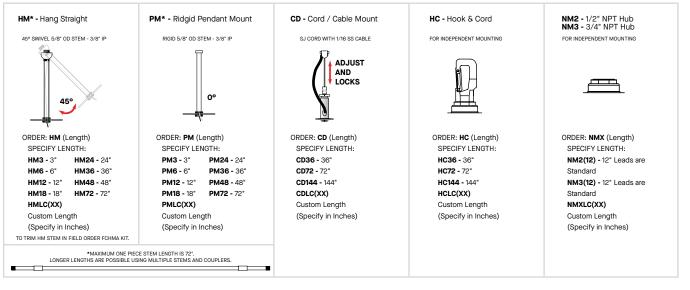
Factory installed.

SAFETY CABLE OPTIONS

FS - Fusing Slow blow type fuse protects fixture against voltage surges. SC1 - Safety Cable 1/16" stainless steel safety cable for added support. Standard kit is 18" and double barrel locks are provided. Approved for California seismic requirements. Rated



MOUNTING TYPES



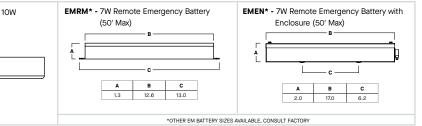
MOUNTING OPTION



EMERGENCY BATTERY OPTIONS

EMCR - Large Driver Canopy For 10W Emergency Battery

REMOTE EMERGENCY BATTERY OPTIONS





ILLUMINATING WHAT'S POSSIBLE.

SPECLIGHT.COM • 994 JEFFERSON ST. FALL RIVER, MA 02721 • 508.678.2303