

Dimensioned with DC0312SQXT & OSD

SERIES	Α	В	С
DC0312SQXT	3.0	12.3	3.2
DC0318SQXT	3.0	18.3	3.1
DC0324SQXT	3.0	24.3	3.1

Fixture Weight: 4.7 lbs

LUMENSTICK

3" SQUARE DECORATIVE SERIES



DC0312SQ, DC0318SQ, DC0324SQ - CEILING MOUNT

APPLICATION

3" square x 12", 18" or 24" high decorative cylinder offers a minimalist design for accent and general illumination.

FEATURES

Decorative Cylinder series fixtures offer contemporary style with functional luminaire performance. Passive integral heat sink, LED module and driver are replaceable and upgradable. A variety of mounting options are available. Standard beam is soft distribution (OSD) with wide angle domed optic. Optional closed bottom (CSD) domed optic. Available in three lengths and a variety of mounting options.

FINISH

Multi-stage polyester powder-coat process applied on our dedicated paint lines. See mounting and color pages for standard finishes. Specify both interior and exterior finish.

ELECTRONICS

LED system features Xicato LED module with proprietary phosphor technology that provides consistent stable color with CCT control of +/- 100K over life of the light engine. Base CRI is 83 with 2-step MacAdam Ellipse binning. High CRI is 98 with 1 × 2-step MacAdam Ellipse binning. Variety of electronic 120V/277V and dimming drivers.

CONSTRUCTION

Machined aluminum .125 thick fixture housing. Stainless steel hardware with galvanized brackets to resist corrosion.

CODE COMPLIANCE

BAA compliant. ETL certified to meet US and Canadian standards. Suitable for dry or damp locations. Manufactured and tested to UL standards No. 1598/8750.

LUMENS / WATTAGE DATA								
PART NUMBER	SOURCE LUMENS ¹	DELIV- ERED LUMENS ²	SYSTEM WATTS ³	LPW				
DC0312SQXT7L	700	245	6	40				
DC0312SQXT10L	1000	328	9	36				
DC0312SQXT13L	1300	442	13	34				

^{*}Matte White Interior Finish and OSD Optic

SERIES	LU	MENS ¹	С	СТ	OPTICS		DRIVER / DIMMING ⁵		MOUNTING ⁷		CORD OPTIONS ¹⁰		INTERIOR ¹¹		FINISH ¹¹	
DC0312SQXT	7L	700 Lm	83	CRI	OSD ⁴	Open Sphere	EX	Electronic Driver,	HM ⁸	Hang Straight	STA	STANDARD CORDS		Matte White	MW ¹²	Matte White
3" x 12" Cylinder	10L	1000 Lm	27K	2700K		Diffuser		120V/277V	PM ⁸	Rigid Pendant Mount	cw	White	CCI	Custom Color	MB ¹²	Matte Black
	13L	1300 Lm	30K	3000K	CSD	Closed Sphere	DS10X6	10%, 0-10V,	AT ⁸	Hang Straight All	СВ	Black	FCI	Fixture Color	PT ¹²	Platinum Silver
DCO318SQXT 3" x 18" Cylinder			35K	3500K		Diffuser		120V/277V		Thread	cs	Silver		Interior	CC	Custom Color
3 X I8 Cylinder			40K	4000K			DS2W1	ELV/MLV, 120V	CM8/9	Cord Mount						
DC0324SQXT			98	CRI			DO10X6	1%, 0-10V,	CD8/9	Cord / Cable Mount	DEC	ORATIVE CORDS				
3" x 24" Cylinder			27HK	2700K				120V/277V			S	ee Page 5 for				
			зонк	3000K								corative Braided				
			35HK	3500K								Color Cords				
			40HK	4000K												

EXAMPLE: DC0312SQXT10L35KOSDEX/PM36/MBIMW

NOTES

1 Norminal Source Lumen at Any CCT 2 Norminal Delivered Lumens at 83 CRI at Any CCT with OSD-MMI 3 At 83 CRI 4 Standard Optic 5 Contact Factory for Additional Options 6 Decorative Cord Not Available. Contact Factory for Additional Information 7 See Mounting Page for Details on Components and Finishes 8 Specify Length in Inches: See Mounting Page for Available Lengths 9 EtMxxxx Option Requires 2 Cords 10 Available with CM/CD Mounting Only, Decorative Cord 1201 Max Length 11 Reference Color Sheet Located on Product Webpage for Full List of Available Colors/Consult Factory for Special Finishes 12 Standard Finishes



PROJECT:
TYPE:







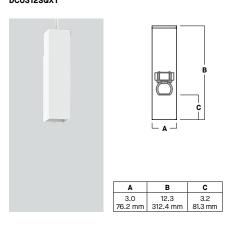
Dimensions and values shown are nominal. Spectrum Lighting continually works to improve products and reserves the right to make changes which may alter the performance or appearance of products.

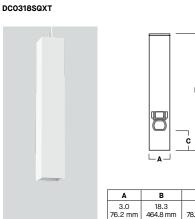
LUMENSTICK

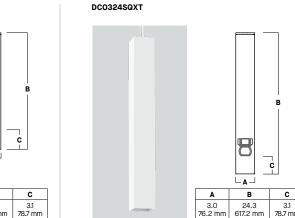
3" SQUARE DECORATIVE SERIES / FIXTURE OPTIONS













STANDARD FINISHES

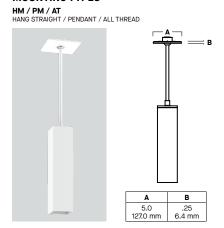




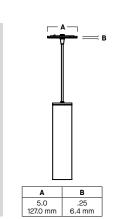




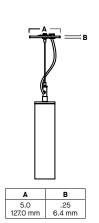
MOUNTING TYPES









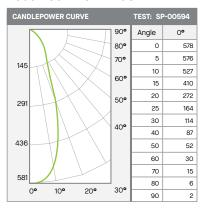


LUMENSTICK

3" SQUARE DECORATIVE SERIES / PHOTOMETRIC DATA



DC03xxSQXT-13LxxK-OSDEX-MWI-MW



Delivered Lumens: 442 Luminaire Watts: 13 LER: 34 CP @ 0° (Nadir): 578 Beam Angle: 37.8° CRI: 83

13L / OSD - 83 CRI

SINGLE UNIT: PERFORMANCE INITIAL FOOTCANDLES AND BEAM ANGLE DIAMETERS							
Mounting Height*	FC at Center	FC at Beam**					
5.5'	19	3.8'	9				
6.5'	14	4.5'	6				
7.5'	10	5.1'	5				
8.5'	8	5.8'	4				
10.0'	6	6.8'	3				
12.0'	4	8.2'	2				
14.0'	3	9.6'	1				
16.0'	2	11.0'	1				

* From aperture to horizontal surface below.
** At IESNA defined Beam Angle, to 50% Max. CP.

0° (Nadir): 578 Spacing Ratio: 0.64

Output Multipliers: 7L x 0.55, 10L x 0.74

ZONAL LUMENS

244 55%

441 100%

0-20

0-30

0-40 311 70%

0-60 404 91%

0-80 437 99%

0-90

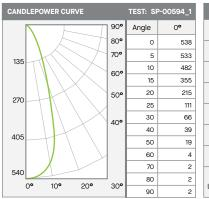
Total 442 100%

Lumens

12%

37%

DC03xxSQXT-13LxxK-OSDEX-MBI-MB



Delivered Lumens: 280 Luminaire Watts: 13 LER: 22 CP @ 0° (Nadir): 538 Beam Angle: 35.4° CRI: 83

ZONAL LUMENS 17% 51% 198 71% 0-40 84% 0-60 97% 0-80 277 99% 0-90 279 100% 100% 280 Lumens

Spacing Ratio: 0.62

Output Multipliers: 7L x 0.55, 10L x 0.74

13L / OSD - 83 CRI

SINGLE UNIT: PERFORMANCE INITIAL FOOTCANDLES AND BEAM ANGLE DIAMETERS							
Mounting Height*	FC at Diameter FC a Center of Beam** Beam						
5.5'	18	8					
6.5'	13	4.1'	6				
7.5'	10	4.8'	4				
8.5'	7	5.4'	3				
10.0'	5	6.4	2				
12.0'	4	7.7'	2				
14.0'	3	8.9'	1				
16.0'	2	10.2'	1				

^{*} From aperture to horizontal surface below.

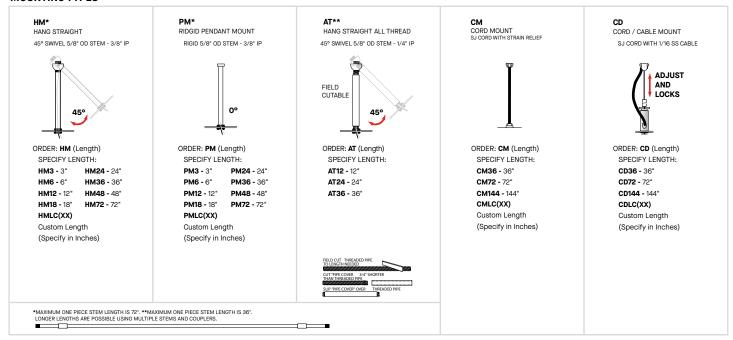
** At IESNA defined Beam Angle, to 50% Max. CP.

STANDARD MOUNTING & ACCESSORIES

SOME OPTIONS NOT AVAILABLE ON ALL FIXTURES, CONSULT SPECIFICATION SHEETS. SEE INDIVIDUAL SPECIFICATION SHEETS OR CONSULT FACTORY FOR ADDITIONAL INFORMATION. NOTE: THIS IS TYPICAL OF CYLINDERS SPECIFICATION FOR PENDANT MOUNTING. INDIVIDUAL FIXTURES OR PROJECTS MAY HAVE SPECIALIZED REQUIREMENTS.



MOUNTING TYPES



CORD OPTIONS

STANDARD VINYL CORDS DECORATIVE BRAIDED COLOR CORDS CW cs wc SC TC NC KC QC RC BTC **BWC** OC Burnt Orange Turquoise Black/Brown Black/White Beige