

# **ALUMINUM DECO-REFLECTOR PENDANT**

**DAMP LOCATION** 

PROJECT:	
QUANTITY:	TYPE:

**XT SERIES** 



RP1014XT GH - Graphite LGI - Lime Green Interior FGR - Frosted Glass Ring



RP1014XT AY - Aero Yellow EGI - Evergreen Interior CFG - Center Frosted Glass Tier



RP1014XT OR - Orange MWI - Matte White Interior FGR - Frosted Glass Ring



RP1014XT BR - Brecchia BZI - Bronze Interior 1MR - Single Metal Ring

SERIES	LUMENS1		сст		DRIVER / DIMMING <sup>2</sup>		MOUNTING⁴		TIER OPTIONS		INTERIOR <sup>10</sup>		FINISH <sup>10</sup>	
RP1014XT	10L	1000 Lm	83	CRI	EX	Electronic Driver, 120V/277V	RDC5⁵	Small Driver Canopy	CFG	Center Frosted	MWI <sup>11</sup>	Matte White	MW <sup>11</sup>	Matte White
RP1214XT	13L	1300 Lm	27K	2700K	DO10X	1%, 0-10V, 120V/277V	CP13 <sup>3</sup>	Large Driver Canopy		Glass Tier	CCI	Custom Color	MB <sup>11</sup>	Matte Black
	20L	2000 Lm		3000K	DS2W1	ELV/MLV, 120V	HM <sup>6</sup>	Hang Straight	FGR	Frosted Glass Ring	FCI	Fixture Color	PT <sup>11</sup>	Platinum Silver
	30L	3000 Lm		3500K	DLTE13	Lutron® 2-Wire Forward	AT <sup>6</sup>	Hang Straight All Thread	1MR <sup>8</sup>	Single Metal Ring		Interior	CC	Custom Color
				4000K		Phase (MLV), 120V	PM <sup>6</sup>	Rigid Pendant Mount	TIEF	COLOR OPTIONS	1			
			27HK 30HK 35HK	2700K 3000K 3500K 4000K	DL3EX3	1%, Lutron® EcoSystem®, 120V/277V	CM <sup>6</sup> EMCR <sup>7</sup> EMRM	Cord / Cable Mount Cord Mount 10W Canopy Mounted EM 7W Remote EM 7W Remote with Enclosure	MW MB PT SN EG	Fixture Color Matte White Matte Black Platinum Silver Sun Gold Evergreen Red Baron				

## EXAMPLE: RP1014XT10L27KEX/RDC5CD24CFGMWIMB

NOTES:

1Nominal Source Lumens At Any CCT 2 Contact Factory for Additional Options 3 CP13 Required for Lutron Drivers 4 See Mounting Page for Details on Components and Finishes 5 Required for All Drivers Excluding Lutron Drivers 6 Specify Length in Inches: See Mounting Page for Available Lengths 7 EMCR Replaces RDC5 or CP13 8 Tier to Match Fature if Finish Not Specified 9 Same Finish as Housing 10 Reference Color Sheet Located on Product Webpage for Full List of Available Colors/Consult Factory for Special Finishes 11 Standard Finishes



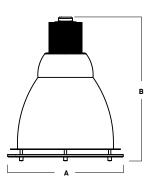


# ALUMINUM DECO-REFLECTOR PENDANT

**DAMP LOCATION** 

**XT SERIES** 

#### HOUSING DIMENSIONS



Dimensioned with RP1014XT with Decorative Trim

SERIES	Α	В
RP1014XT	12.3	15.3
RP1214XT	14.0	17.0

LUMENS / WATTAGE DATA									
PART NUMBER	SOURCE LUMENS <sup>1</sup>	DELIVERED LUMENS <sup>2</sup>	SYSTEM WATTS	LPW					
RP1014XT10L	1000	675	8	84					
RP1014XT13L	1300	877	12	73					
RP1014XT20L	2000	1300	20	63.5					
RP1014XT30L	3000	2025	30	67.5					

1 Nominal Source Lumens at Any CCT 2 Nominal Delivered Lumens at Any CCT

#### APPLICATION

Reflector Pendant's distinctive styling will enhance any space with efficient lighting and striking design. The Deco-Reflector features suspended glass and metal tier options.

#### **FEATURES**

Speclume series fixtures offer simple contemporary style with functional luminaire performance. All fixtures are designed and manufactured in our factory. Reflector pendant is available in two sizes with direct lighting. Separate finishes may be chosen for fixture and mounting. Interchangeable LED module for ease of maintenance. Electronic LED Driver in canopy for thermal management. A variety of mounting and finish options available.

#### FINISH

Multi-stage polyester powder-coat process applied on our dedicated paint lines. A wide variety of standard and custom finishes are available. All exposed materials are chromate pretreated to resist corrosion. Specify inside and outside finish. Matte white interior is standard.

#### FLECTRONICS

LED system features Xicato LED module with proprietary phosphor technology that provides consistent stable color with CCT control of +/- 100K over life of the light engine. Base CRI is 83 with 1 × 2-step MacAdam Ellipse binning. High CRI is 98 with 1 × 2-step MacAdam Ellipse binning. Variety of electronic 120V/277V and dimming drivers.

#### CONSTRUCTION

Fixtures are spun in our factory from 0.063 high purity aluminum. Passive extruded aluminum heatsink for optimal thermal management. Deco tier glass is tempered and finished to specification. OSD diffusion optic lens standard.

#### CODE COMPLIANCE

BAA compliant. ETL certified to meet US and Canadian standards. Suitable for dry or damp locations. Manufactured and tested to UL standards No. 1598/8750

### **SERIES SIZES**







### **CEILING MOUNT**

(SEE MOUNTING PAGES FOR MORE OPTIONS & CANOPY DIMENSIONS.)



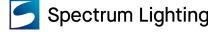
RP1014XT SHOWN WITH RDC5PM



RP1014XT SHOWN WITH RDC5CD



RP1014XT SHOWN WITH RDC5CM

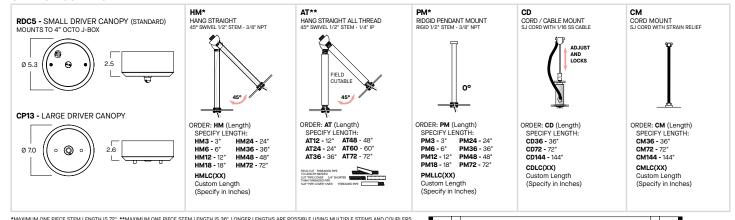


# **MOUNTING & ACCESSORIES**

SOME OPTIONS NOT AVAILABLE ON ALL EXTURES, CONSULT SPECIFICATION SHEETS. SEE INDIVIDUAL SPECIFICATION SHEETS OR CONSULT FACTORY FOR ADDITIONAL INFORMATION. NOTE: THIS IS TYPICAL OF SPECILIME SPECIFICATION FOR PENDANT MOUNTING, INDIVIDUAL FIXTURES OR PROJECTS MAY HAVE SPECIALIZED REQUIREMENTS.



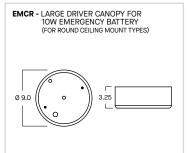
#### **CEILING MOUNTING**



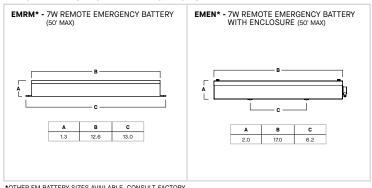
\*MAXIMUM ONE PIECE STEM LENGTH IS 72". \*\*MAXIMUM ONE PIECE STEM LENGTH IS 36". LONGER LENGTHS ARE POSSIBLE USING MULTIPLE STEMS AND COUPLERS.

\*\*ORDER IN 12" INCREMENTS, ODD SIZES MAY BE FIELD CUT

#### **EMERGENCY BATTERY OPTIONS**



#### REMOTE EMERGENCY BATTERY OPTIONS



\*OTHER EM BATTERY SIZES AVAILABLE, CONSULT FACTORY

