

# **2" ROUND DECORATIVE GLASS** 2000 LUMENS MAX

#### UNIVERSAL HOUSINGS WITH INTERCHANGEABLE TRIMS

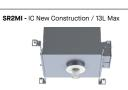
Spectrum's A Spec 2" recessed round decorative downlight series features a shallow plenum housing and variety of trims for accent and general illumination.

LUMENS AND WATTAGE CHART										
PART NUMBER	LUMENS	SOURCE LUMENS <sup>1</sup>	DELIVERED LUMENS <sup>2</sup>	SYSTEM WATTS	LPW					
RD2F	XT10L	1000	366	11.1	33					
RD2F	XT13L	1300	493	15.0	33					
RD2F	XT20L	2000	759	23.7	32					



#### AVAILABLE HOUSING TYPES







FIXTURE HOUSING SPECIFICATION

SERIES		LUM	IENS <sup>1</sup>	DRIV	/ER / DIMMING / Y	OPTIONS			
SR2MI <sup>3</sup>	New Construction IC New Construction Remodel Construction	XT10L XT13L XT20L	1300 Lm	E_ DS10_ DS2W1	Electronic Driver 10%, 0-10V ELV/MLV, 120V	12	120V 277V	EB	12" - 24" Expandable Bars Black Housing Remote Emergency Battery Pack

#### AVAILABLE TRIM / MODULE TYPES



#### TRIM / MODULE SPECIFICATION

	TRIM		ССТ		OPTICS		TRIM FINISH⁵	OPTIONS		
RH2BGC2	Bubble Glass Tube Accent	83	CRI	MD	35°	MW⁵	Matte White	NL	No Lens	
RH2FGC2	Frosted Glass Tube Accent	27K	2700K			мв	Matte Black			
		30K	3000K			PT	Platinum Silver			
		35K	3500K			BZ	Bronze			
		40K	4000K			СН	Charcoal			
		98 CRI	ARTIST	1		OB	Oil Rubbed Bronze			
		27HK	2700K			AS	Sapphire			
		зонк	3000K			AM	Malachite			
		35HK	3500K			SN	Sun Gold			
		40HK	4000K			со	Copper Metallic			
						GH	Graphite			
						CC7	Custom Color			

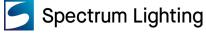
#### EXAMPLE: SR2MOXT10LDS2W1/H12EB/RH2FGC227KMDMWNL

NOTES: 1 Nominal Source Lumens at Any CCT 2 Nominal Delivered Lumens 83 CRI at Any CCT with MD-MW-RH2BGC2 3 IC New Construction not Available in XT2OL 4 Standard Bar Hangers 5 Inside Trim And Flange Will Match Color Specified 6 Standard Finish 7 Contact Factory for Special Finishes

Dimensions and values shown are nominal. Spectrum Lighting continually works to improve products and reserves the right to make changes which may alter the performance or appearance of products.

- Decorative formed round glass tubes in bubble or frosted finish.
- Die-cast aluminum trim with a wide variety of options.
- Shallow plenum housing.
- Universal housing accepts all trim types, including 2" square trim.
- Performance Xicato LED module for superior reliability and color consistency.
- Interchangeable optics and lenses.
- 5 year warranty on fixture and electronics.
- 10 year warranty on LED CCT. .
- Sustainable fixture.
- Zhaga International Standard LED Module for future upgrades.
- 83CRI 2SDCM, 98CRI 1×2SDCM best in industry.



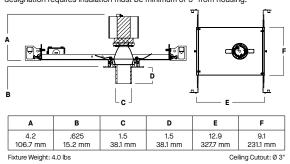


#### ILLUMINATING WHAT'S POSSIBLE.

### **HOUSING DIMENSIONS**

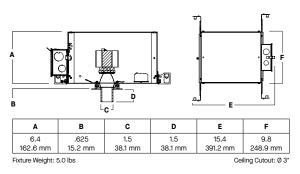
#### SR2MO - NEW CONSTRUCTION / 20L MAX

Non-IC rated, thermally protected frame-in kit for new construction. Non-IC designation requires insulation must be minimum of 3" from housing.



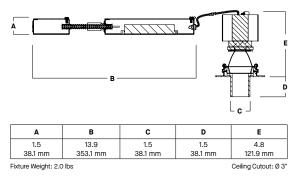
#### SR2MI - IC NEW CONSTRUCTION / 13L MAX

IC rated frame-in kit for new construction with direct insulation contact.



#### SR2MR - REMODEL CONSTRUCTION / 20L MAX

Non-IC rated frame-in kit for existing construction. Non-IC designation requires insulation must be minimum of 3" from housing.



**FEATURES** 

#### NEW CONSTRUCTION

Precision Die-formed 20 gauge galvanized steel housing and integral junction box with (1) 7/8" knockout for Non-IC (not designed for through branch circuit wiring) and (1) 5/8", (3) 7/8" and 2 (1") knockouts for IC. Junction box capacity: 8 12AWG rated for 90 °C. Tool-less driver and junction box access for ease of maintenance. Posi-loc trim rentention springs for 5/8"-1" ceiling thickness. For thicker ceilings consult factory.

#### REMODEL CONSTRUCTION

Features tethered power supply and junction box with sheathed wire, (1) 7/8" knockout, and (1) 5/8" Knockout.

#### MOUNTING

A variety of mounting bars are available (excluding remodel). Ceiling materials must be rigid to support luminaire frame.

#### DRIVER

Several constant current dimming drivers are available. Power factor >.9 typical, 50/60Hz, 350-1050mA.

#### TRIM

Self-flanged, one-piece, die-cast aluminum finished in a variety of powdercoat options. Decorative glass is finished in blown glass or frosted pattern.

#### LUMEN OUTPUT

Optics maintain 1000-2000 lumens range.

#### LED

Zhaga compatible high performance Xicato module. Proprietary phosphor technology provides consistent and stable color with CCT control of +/- 100K over life of light engine.

#### EMERGENCY

Remote 7W emergency battery options are available. Operates for 90 minutes and produces nominal 450 lumens.

## TRIM / MODULE DATA

#### RH2BGC2 - BUBBLE GLASS TUBE ACCENT MODULE



Lm	A	в	с
XT10L	5.0	1.5	1.5
XT13L	5.0		1.5
XT20L	5.0		1.5

RH2FGC2 - FROSTE GLASS TUBE ACCENT MODULE





A			в			с				
(	5.		.0	) ) )	l	1	.5		1.	5

в

### COLOR VARIATION

Standard CRI (83) within 2-step MacAdam Ellipse. High CRI (98) within 1×2-step MacAdam Ellipse.

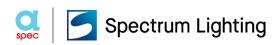
#### LISTINGS

ETL Certified to meet US and Canadian Standards. Manufactured and tested to UL standard No. 1598/8750. BAA compliant. Insulated Ceiling (IC) option available.

#### WARRANTY

Fixtures, LEDs and drivers carry 5 year Spectrum warranty, as well as individual OEM warranty. Warranty is 5 years from date of manufacturing. LED system rated for operation in an ambient temperatures up to 25 °C.

ILLUMINATING WHAT'S POSSIBLE.



#### SPECLIGHT.COM · 994 JEFFERSON ST. FALL RIVER, MA 02721 · 508.678.2303

# PHOTOMETRIC DATA - 2" ROUND DECORATIVE

#### SR2Mx-XT20L-E1-RH2FGC2-35K-MD-MW



# 🚨 🛛 🧲 Spectrum Lighting